MWP-80-100-120W-3CCT





Project Name:	Order Number:	Prepare by:	Note:	Date:	Туре:

80-100-120 WATTS

The MWP-80-100-120W-3CCT series

Robust and reliable, these 3CCT wattage adjustable LED wallpack are perfect solutions for your industrial applications. Constructed out of heavy duty diecast aluminum with architectural baked polyester powder coating for lasting durability. The housing is well sealed to prevent moisture and insect ingress. Tempered and impact resistant prismatic borosilicate glass provides even light distribution. Color temperature can be switch to warm white 3000K, cool white 4000K and daylight 5000K. The input wattage can be adjustable to 4 different level that helps you to save energy cost.

This product is DLC and ETL certified. It is popular in warehouse, side walk, parking lots, swimming pools, public area and other commercial area.













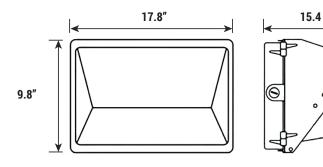


Select color temperature from

- 3000K NATURAL WHITE
- 4000K COOL WHITE
- 5000K DAYLIGHT



DIMENSION



TECHNICAL SUMMARY

LUMENS	WATTS	EFFICACY	CRI	VOLTAGE	BEAM °	ССТ	PF	LIFE	OPERATING TEMP.
11200 14000 16800	80W 100W 120W	140 lm/W	70	120V, 277V	140	3000K 4000K 5000K	>0.9	50,000 hrs	-29°F ~ 129°F

PART NUMBER ORDERING SUMMARY



www.mwledlighting.com

MWP-80-100-120W-3CCT



LED Commercial Wallpack with Wattage and CCT Selector



Project Name:	Order Number:	Prepare by:	Note:	Date:	Type:

3 CCT

 Select color temperature from 3000K natural white, 4000K cool white, or 5000K daylight for your environment.

3 ADJUSTABLE INPUT WATTAGE

- Wattage can be switch to 80W, 100W and 120W to save energy cost.
 CONSTRUCTION
- Unit includes heavy duty die-cast aluminum housing, impact resistant prismatic borosilicate glass, LED array, heat sink, lens and gasket.
- · Tempered glass lens.

OPTICS

- Prismatic borosilicate glass for even light distribution.
- · Efficiency LED array
- CRI 70+

DRIVER

- 120-277V universal input voltage.
- 0-10V smooth flicker free dimmable.

MOUNTING

Designed for mounting directly on wall over a standard junction box.

LISTING

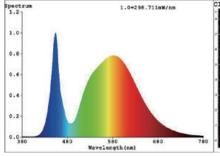
- · DLC listed.
- · ELT certified.
- EMI/RFI emissions per FCC 47CFR Part 15B.
- · RoHS compliant, contains no mercury or lead.
- · Suitable for wet locations.


WARRANTY


5 years manufacturer warranty, consult www.mwledlighting.com for more details.

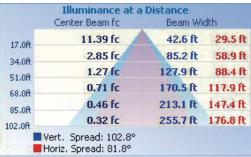
* Terms and conditions may apply.

PHOTOMETRY









^{*5} years limited LED luminaire warranty to the original purchaser that the luminaire shall be free from defects in mate-rials and workmanship from date of shipment, when under properly installed at normal conditions of use. The warranty may not cover physical damage or abuse under certain conditions.